









terra





Creativity and Process: A Love Story

Design Systems



Global Components



scalability & consistency)

everyone speaking the same language



seamless handoffs



clean structure coding

```
<!-- main BODY with bg -->
▼ <div class="b--bg-primary">
   <!-- banner section -->
   <!-- what we do section
 ▼<section class="lg--pt--24 lg--pb--48 xxs--pt--8 xxs--pb--16">
   ▼<div class= contai
       <!-- title -->
     ▼<div class="row"> flex
       ▶ <div class="col-lg-12"> ··· </div>
       </div>
       <!-- content -->
     ▼<div class="row"> flex
       ▶ <div class="col-xl-6"> ··· </div>
       ▼<div class="col-xl-3 col-lg-4 col-sm-6">
         ▼<a href="https://www.turn-keytechnologies.com/solutions/wired-networks/" class=
           "card-testimonial">
           ▶ <div class="card-testimonial"> ··· </div>
           ▶ <div class="card-testimonial__bd"> ··· </div>
           </a>
        </div>
       ▶ <div class="col-xl-3 col-lg-4 col-sm-6"> · · · </div>
       ▶ <div class="col-xl-3 col-lg-4 col-sm-6"> · · · </div>
       ▶ <div class="col-xl-3 col-lg-4 col-sm-6"> · · · </div>
       ▶ <div class="col-xl-3 col-lg-4 col-sm-6"> - </div>
       ▶ <div class="col-xl-3 col-lg-4 col-sm-6"> · · · </div>
       </div>
     </div>
   </section>
   <!-- industries section -->
  ▶<section class="b--bg-secondary b-lazy" data-src="https://www.turn-keytechnologies.co
   m/wp-content/themes/tti-wp-theme/theme/img/bg-industries.svg"> --- </section>
```

BRANDING & CONTENT

4.0

From the initial concept to the full rollout, we use branding as an opportunity to transform organizations, launch new product lines, and start entirely new companies

56

REBRANDS


We build beautiful, scalable brands that communicate your values and differentiators while introducing a whole new you to the market.

CONTENT & MESSAGING AUDITS

developige delines and materials that resonate with external and internal audiences

BRAND ROLLOUTS

A brand is more than a logo. Our design team ensures every asset aligns with core design principles and brand values



"We needed a way to represent our integration offer of the Sustainable Development Goals that could transcend language barriers, take many forms, and satisfy multiple stakeholders. The brand identity L&T created has proven

to be immensely cohesive and functional across our marketing and communications materials."

56

Catharina Klingspor

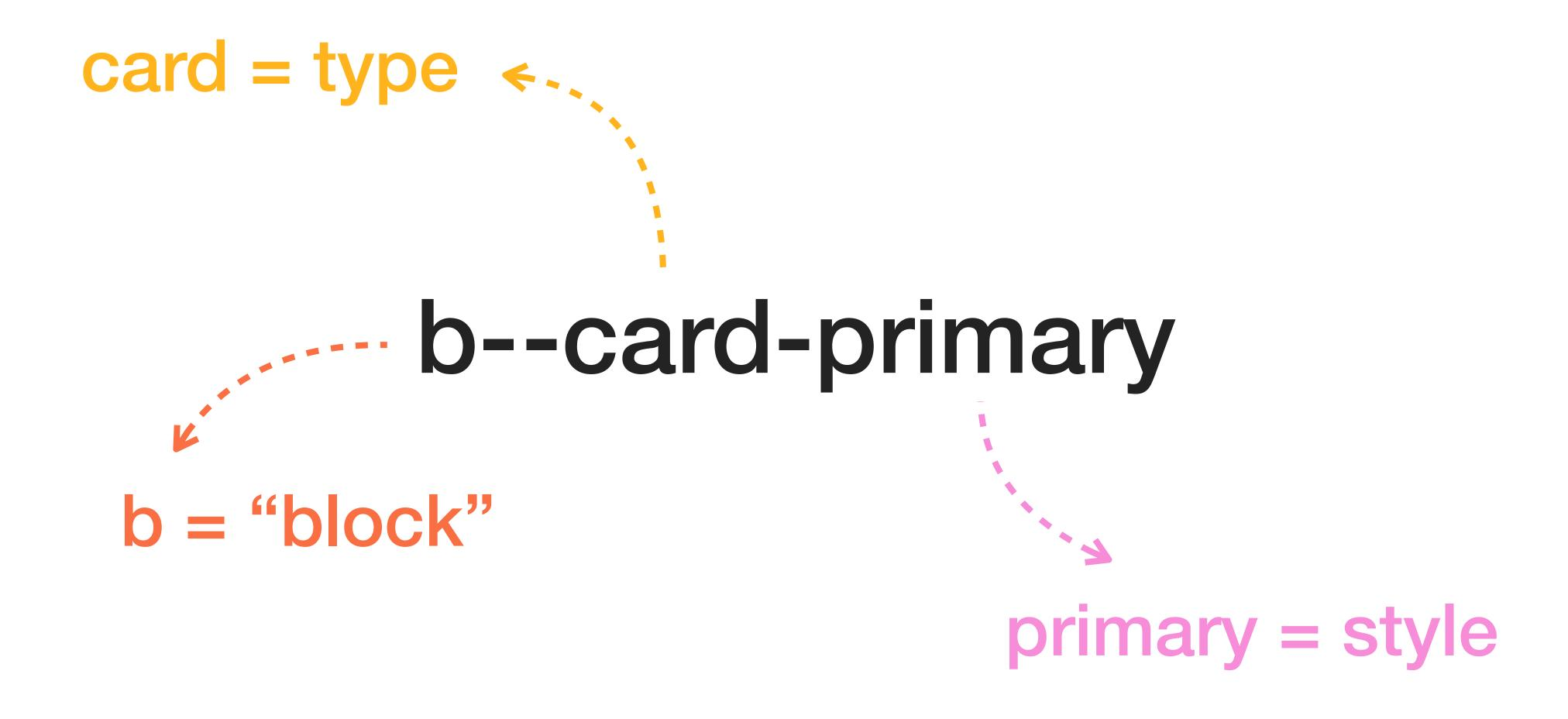
56

Knowledge & Advocacy Analyst for the 2030 Agenca, JNDP



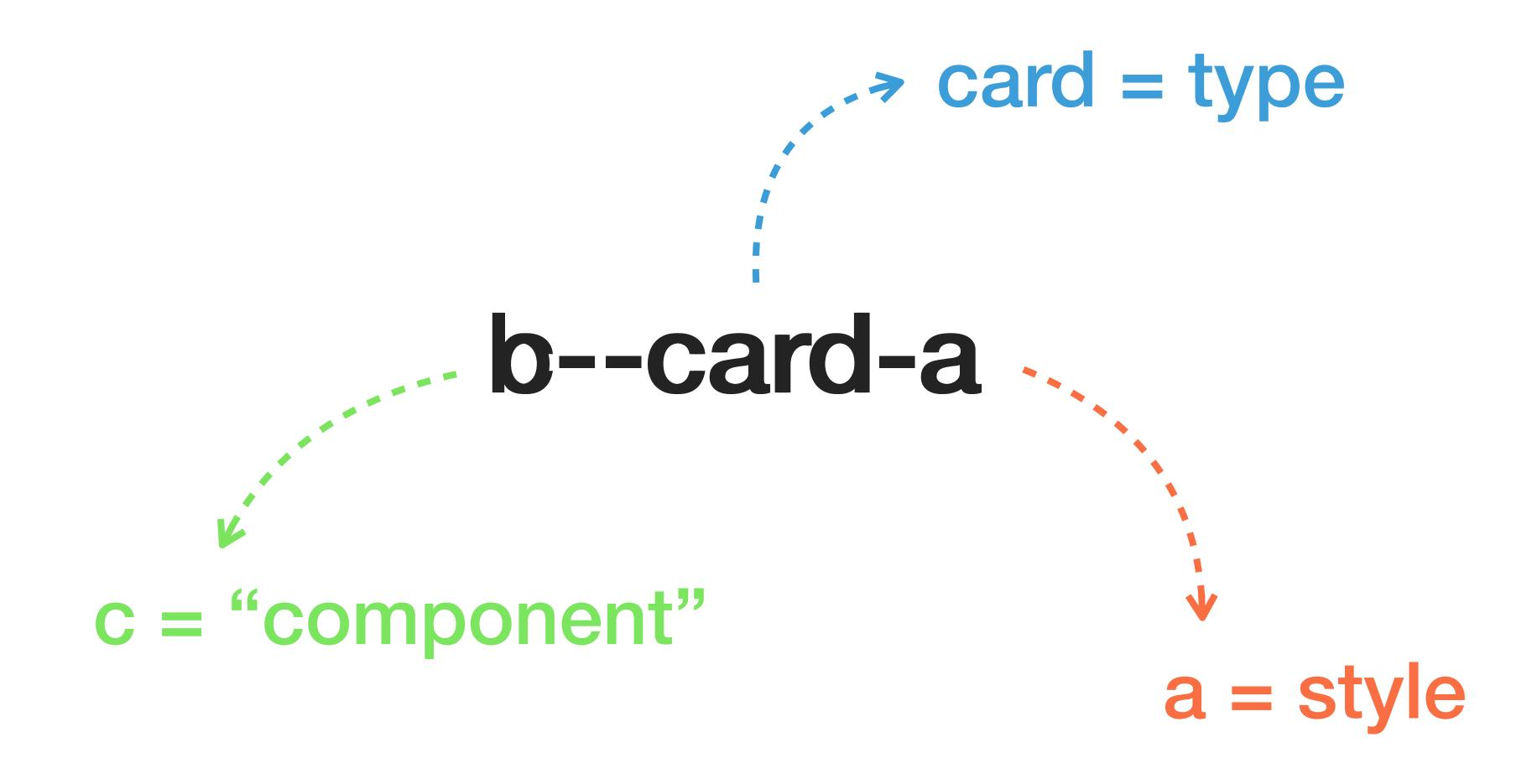
Variables

Foundations Heading 1 Heading 2 Heading 3 Paragraph





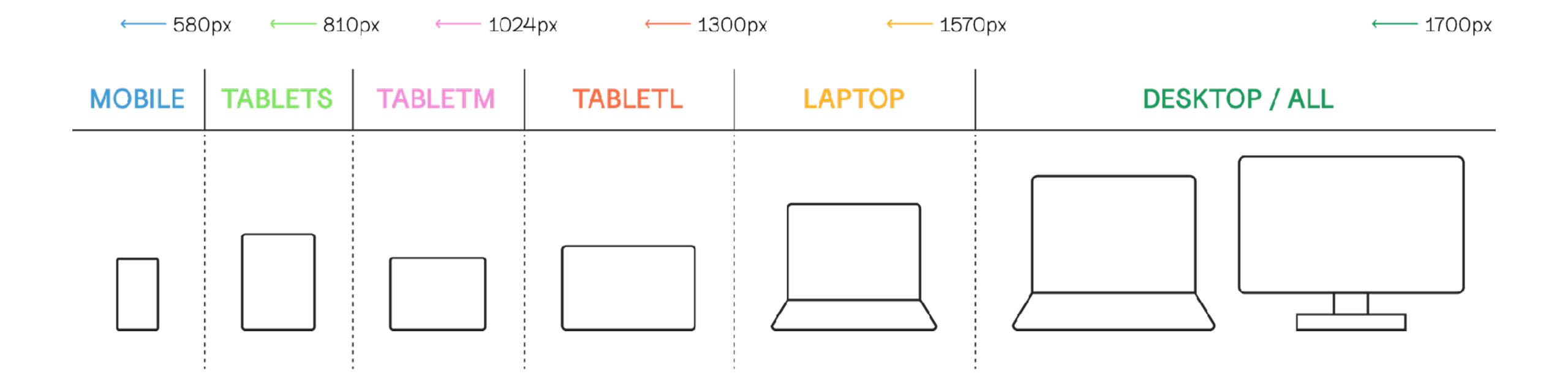
everyone speaking the same language



scalability & consistency

Components

Modifiers



clean structure coding

Home

Frontend

HTML

SCSS

JS

Backend

PHP

Express

Wordpress

Sanity

Deployment ~

Marketing

Hubspot ~

Webflow ~



Framework 5.0.1

Latest update April 2022

sustainable and growing component library



adaptable and flexible



speed up the process of design & dev



even less QA



standardizing our work

404































ACCORDION

r∈m⊙̂t∃.it







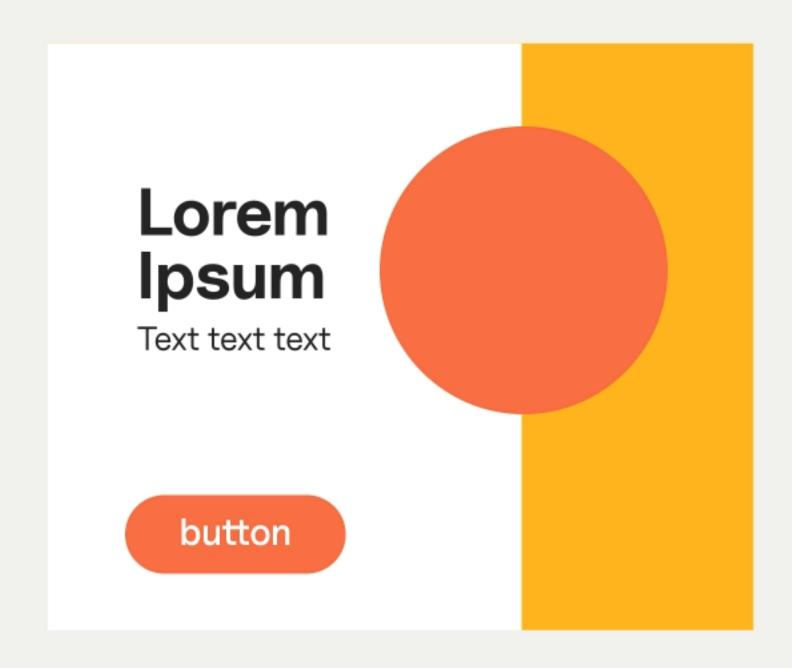


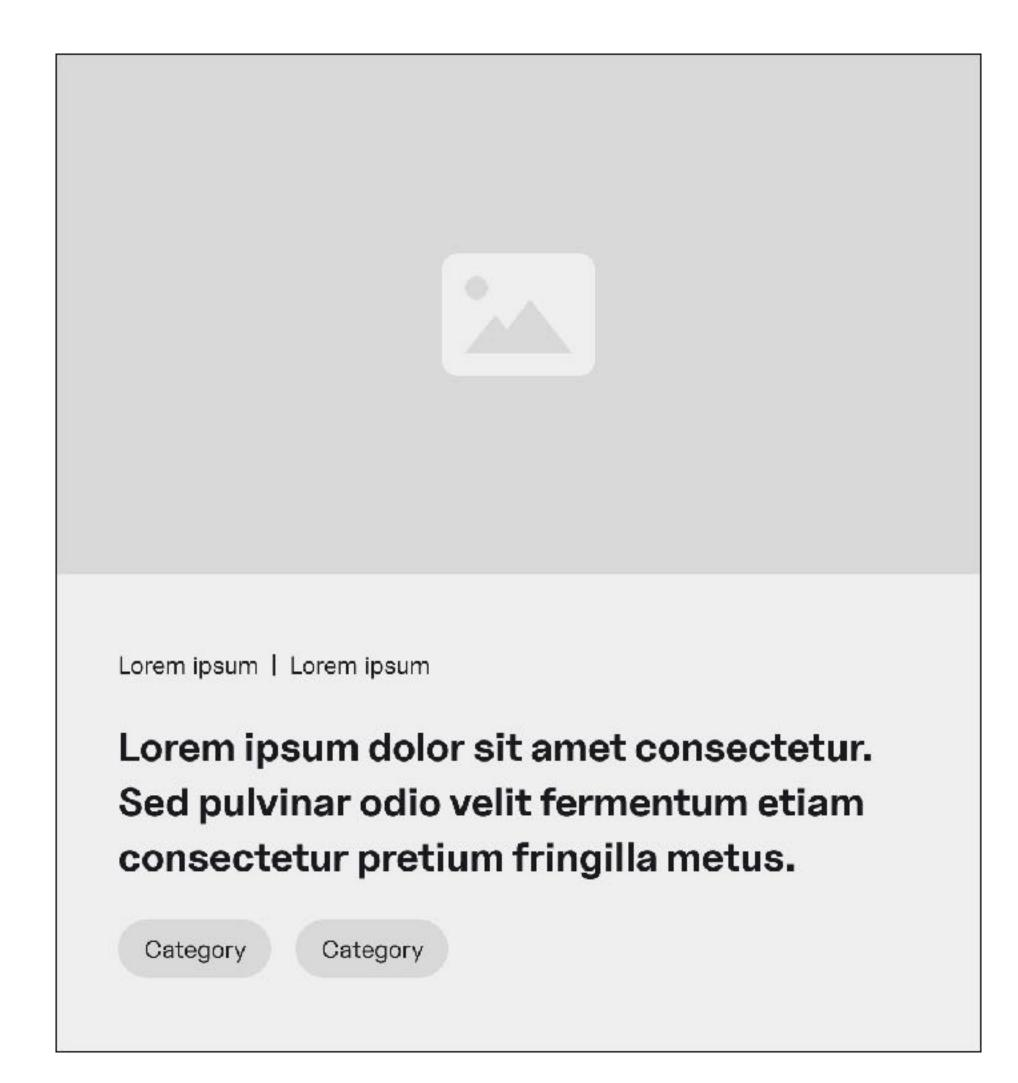






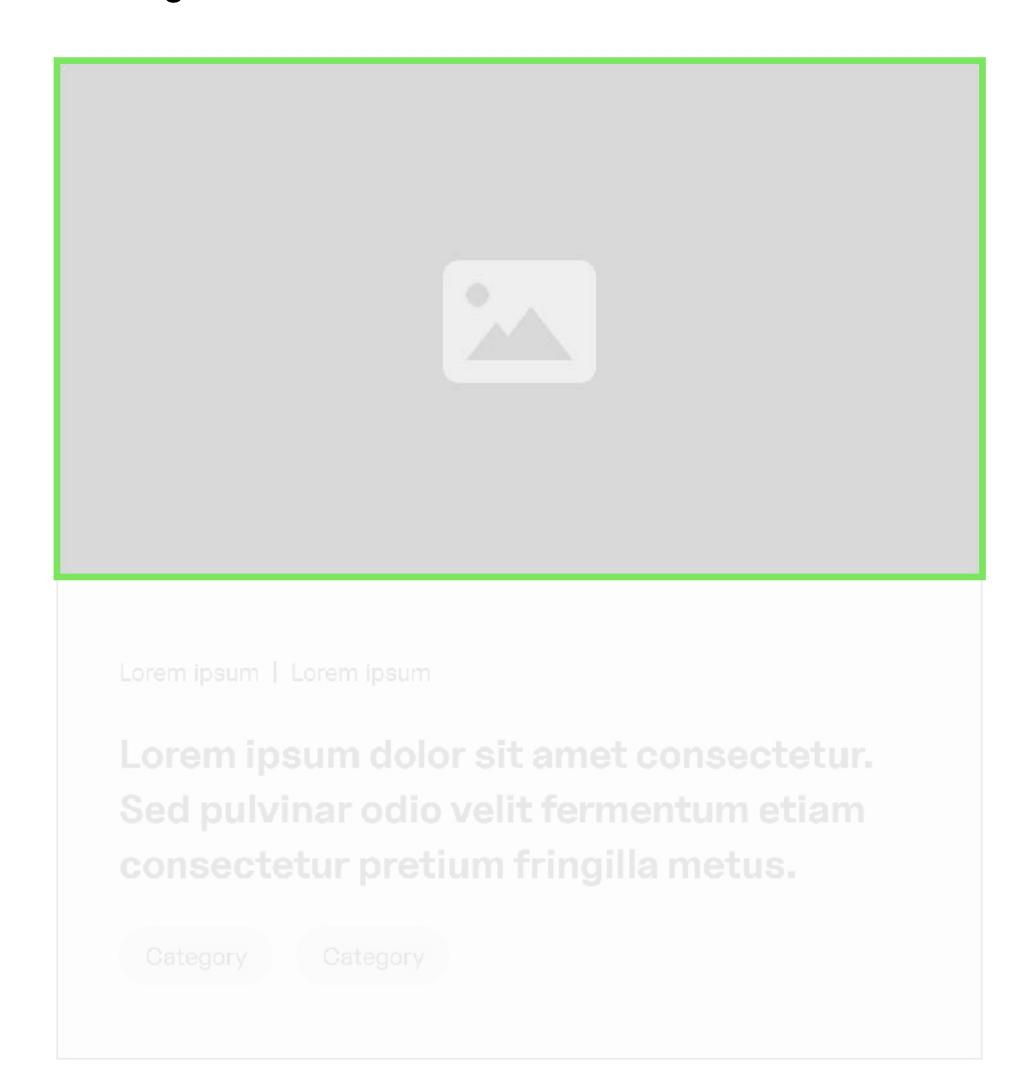






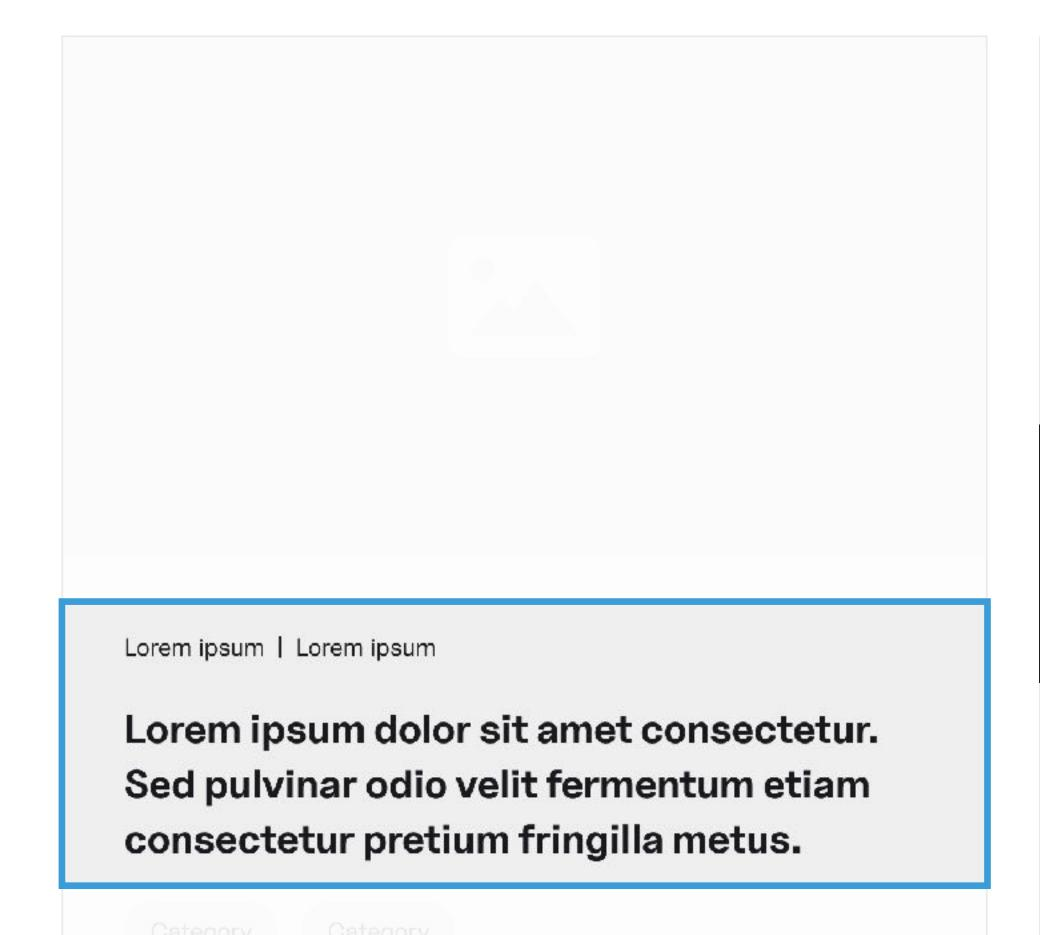
```
<div class="g--card-33">
   <div class="g--card-33__media-wrapper">
       <img
          data-src="https://raw.githubusercontent.com/
          team-thunderfoot/ui/main/src/img/global-components/
          img-placeholder.jpg"
          src="/src/img/global-components/placeholder.jpg"
          alt="alt text"
          class="g--card-33__media-wrapper__media g--lazy-01"
   </div>
   <div class="g--card-33__wrapper">
       Lorem ipsum | Lorem
       ipsum
       Lorem ipsum dolor sit amet consectetur. Sed pulvinar odio
          velit fermentum etiam consectetur pretium fringilla metus.
       <div class="g--card-33__wrapper__list-group">
          <div
          class="g--card-33__wrapper__list-group__list-item">Category
          </div>
          <div
          class="g--card-33__wrapper__list-group__list-item">Category
          </div>
       </div>
   </div>
```

Images



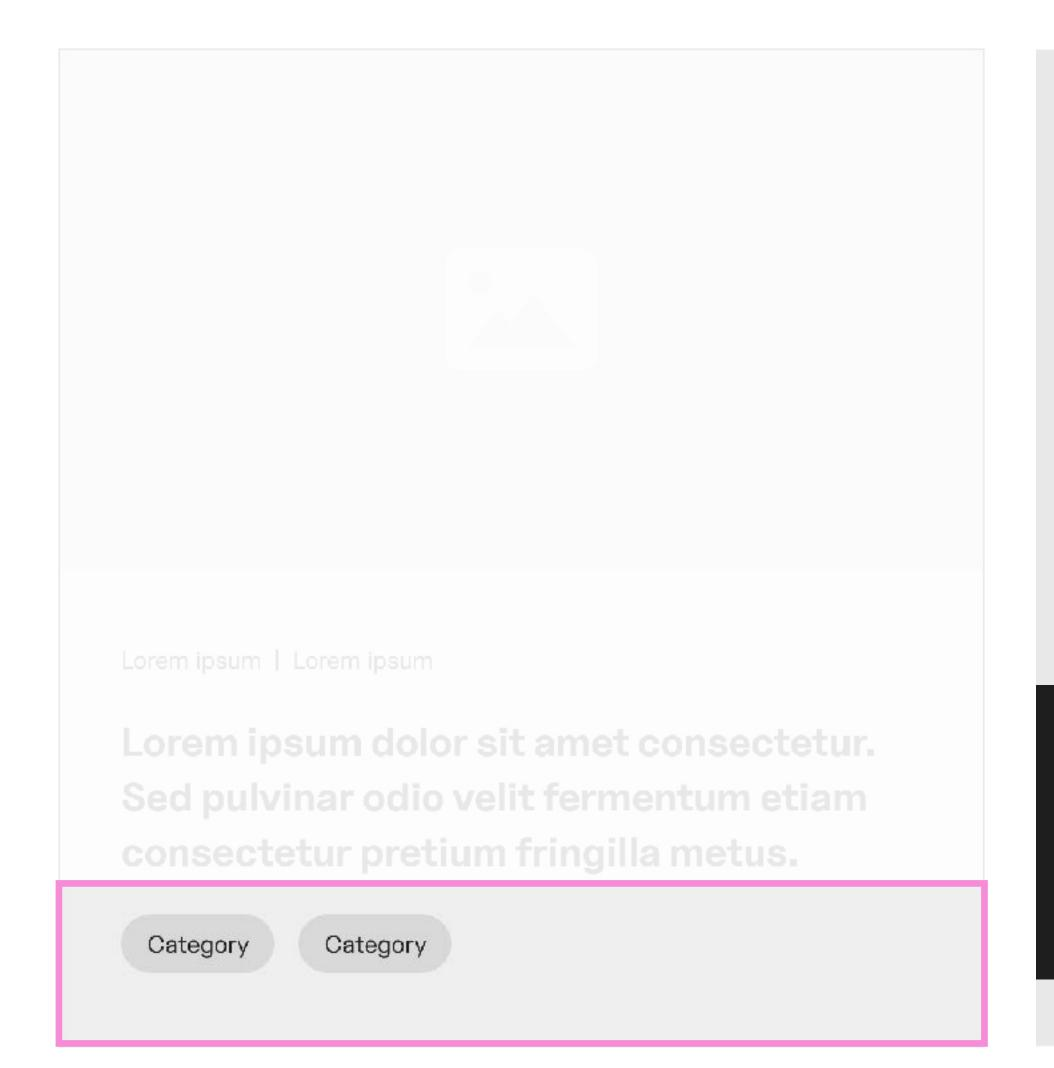
```
<div class="g--card-33">
    <div class="g--card-33__media-wrapper">
        <img
           data-src="https://raw.githubusercontent.com/
            team-thunderfoot/ui/main/src/img/global-components/
            img-placeholder.jpg"
           src="/src/img/global-components/placeholder.jpg"
           alt="alt text"
           class="g--card-33__media-wrapper__media g--lazy-01"
       />
    </div>
```

Texts

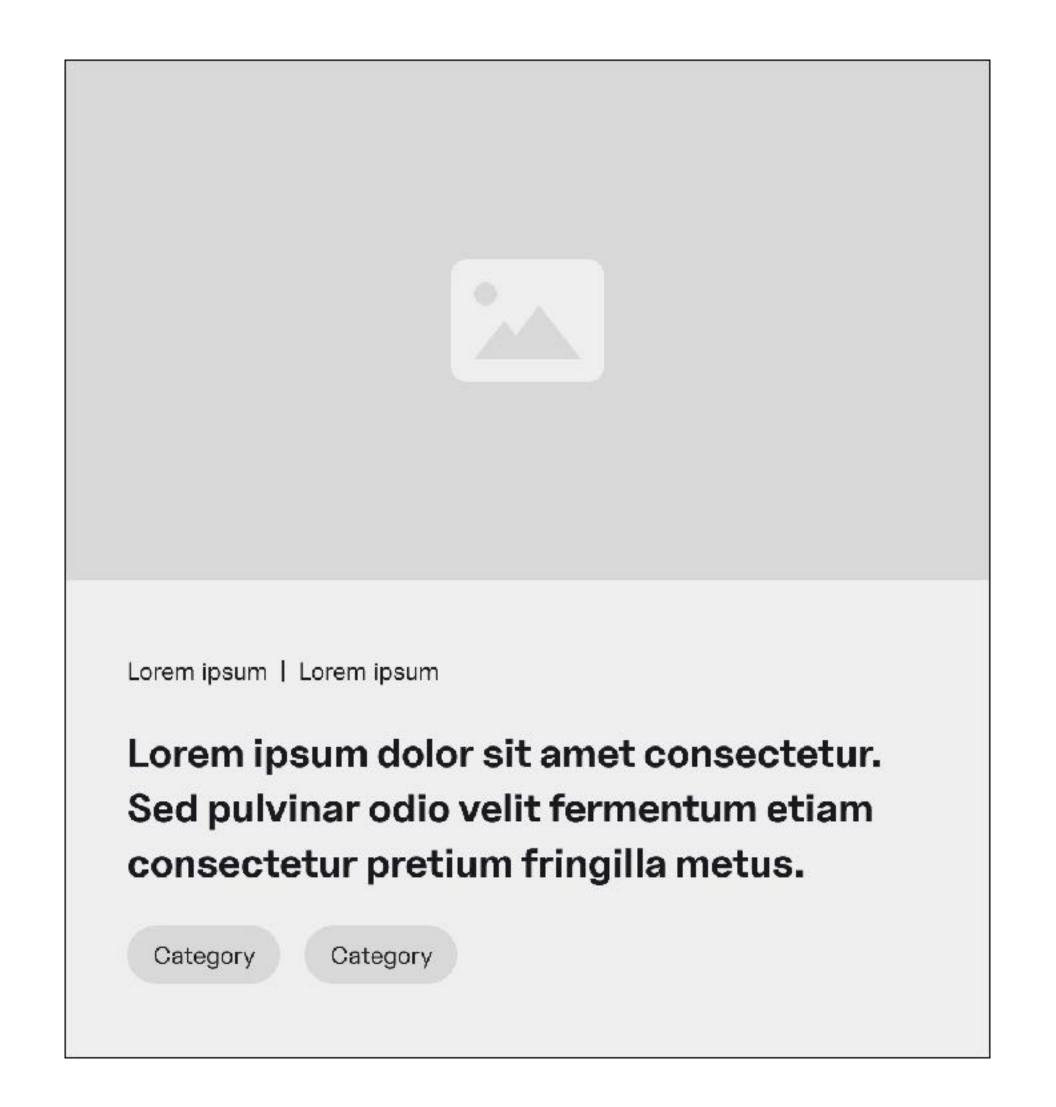


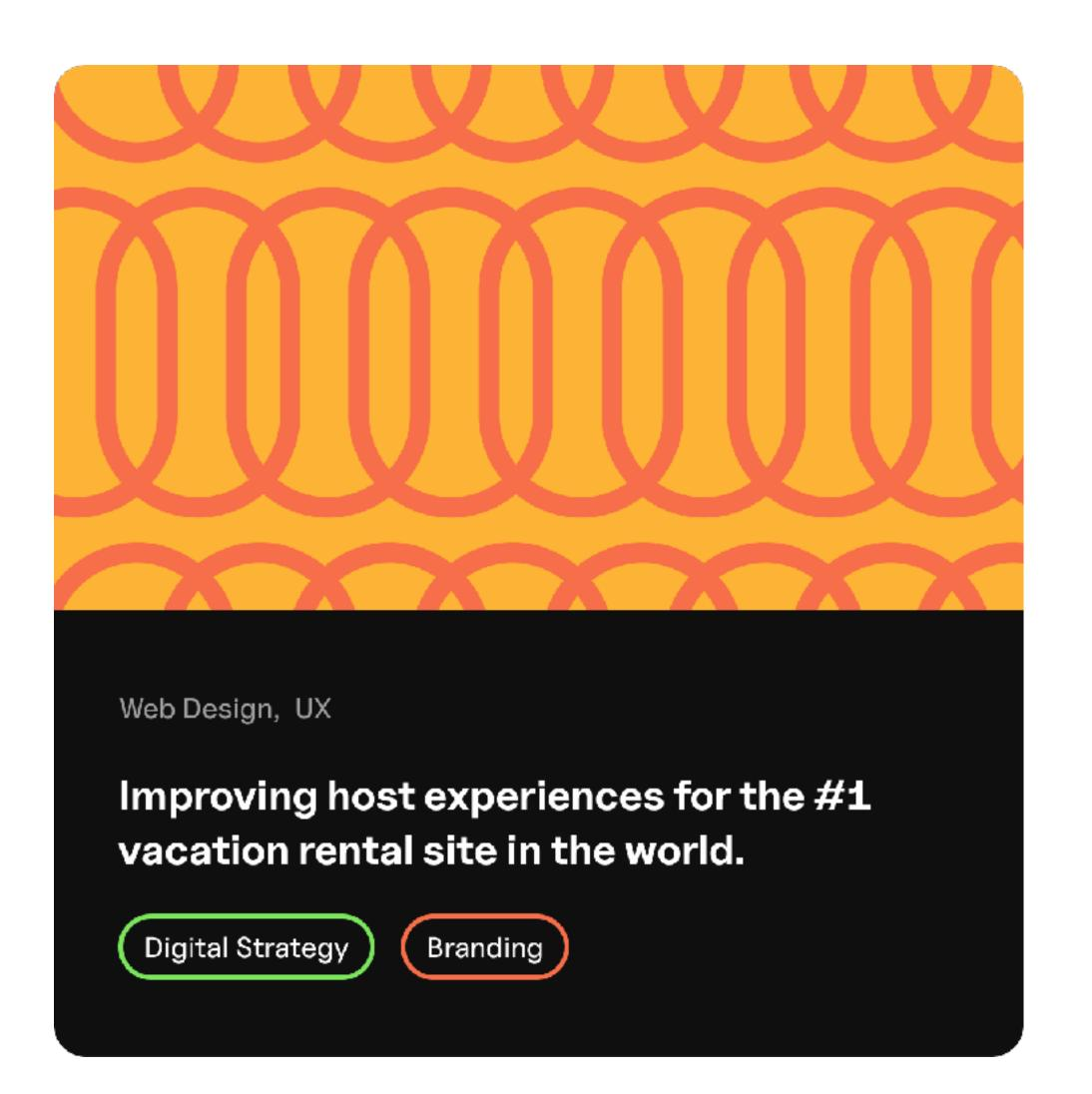
```
<div class="g--card-33_wrapper">
  Lorem ipsum | Lorem
  ipsum
  Lorem ipsum dolor sit amet consectetur. Sed pulvinar odio
     velit fermentum etiam consectetur pretium fringilla metus.
  div class="g--card-33__wrapper__list-group"
```

Lists



```
<div class="g--card-33__wrapper__list-group">
   <div
   class="g--card-33__wrapper__list-group__list-item">Category
   </div>
   <div
   class="g--card-33__wrapper__list-group__list-item">Category
   </div>
</div>
```



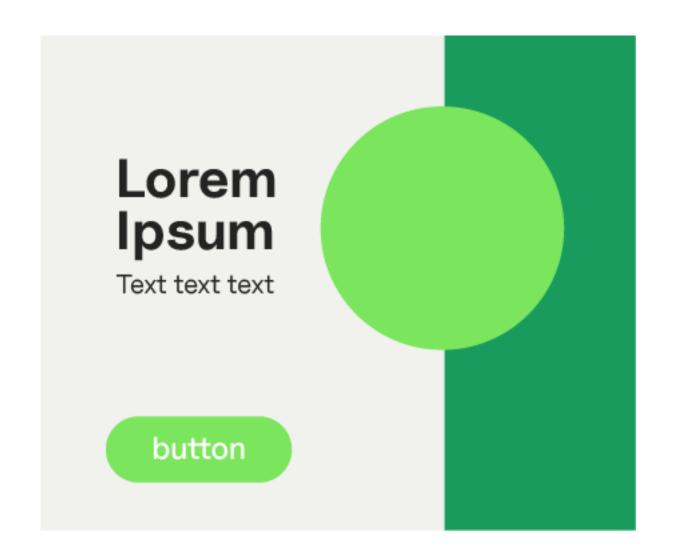




card

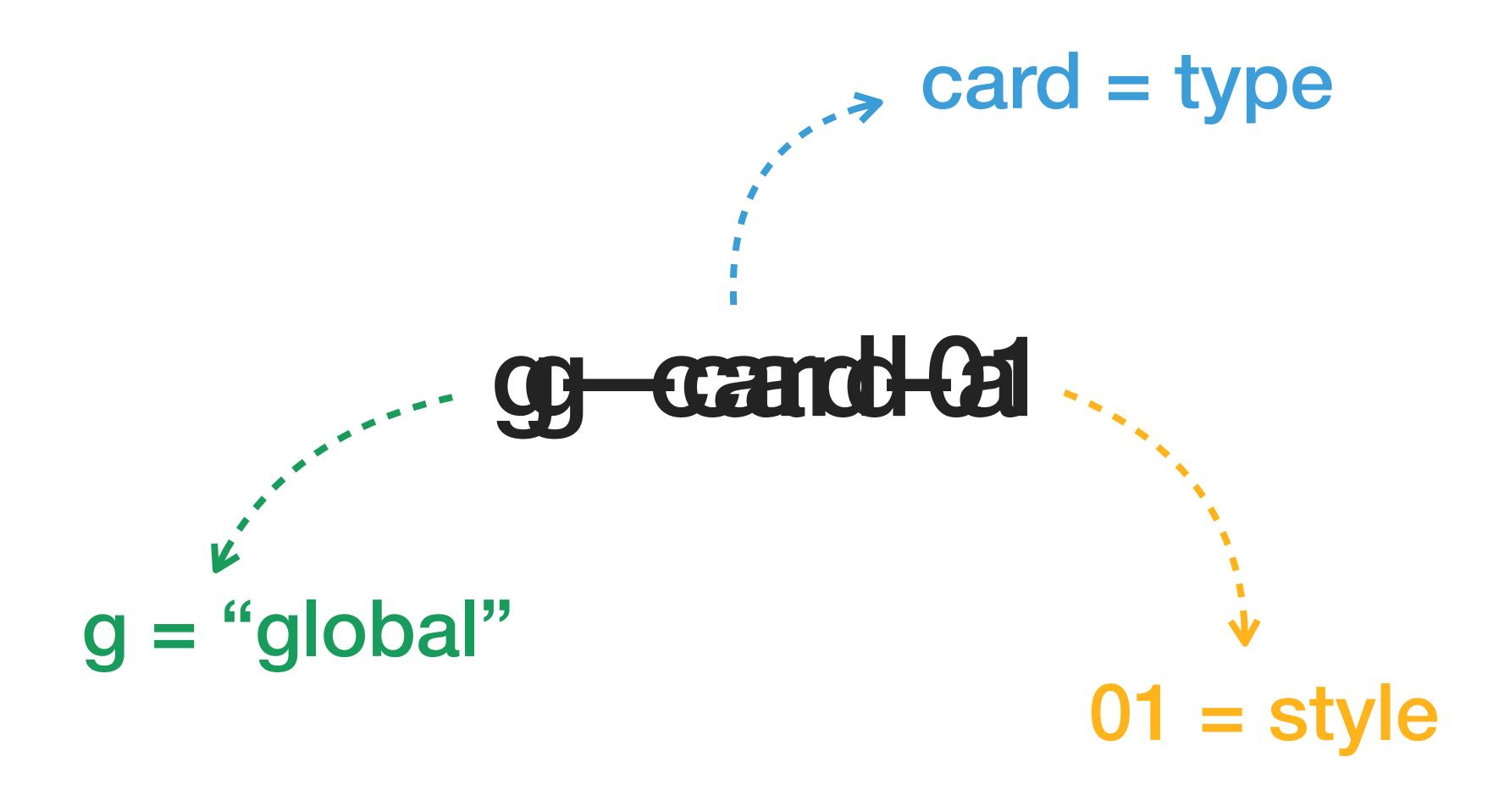
button

list



download





speed up the process of design & dev

Lenem (posum?

Lenem





Lorem (psum | Lorem (psum

Lorem ipsum dolor sit amet consectetur. Sed pulvinar odio velit fermentum etiam consectetur pretium fringilla metus.



card-22

Lorem (psum | Lorem (psum By Author

Lorem ipsum dolor sit amet consectetur. Sed pulvinar odio velit fermentum etiam consectetur pretium fringilla metus.





card-24

Lorem (paym. | Lorem (paym.

Lorem ipsum dolor sit amet consectetur. Sed pulvinar odio velit fermentum etiam consectetur pretium fringilla metus.



This is a link


card-25



Lorem ipsum dolor sit amet consectetur. Sed pulvinar odio velit fermentum etiam consectetur pretium fringlila metus.

Lorem ipsum dolor sit amet consectetur. Sed pulvinar odio velit fermentum etiam consectetur pretium fringilia metus.


card-27



Lorem ipsum dolor sit amet consectetur. Sed pulvinar odio velit fermentum etiam consectetur pretium fringilla metus.



card-28



Lorem ipsum dolor sit amet consectetur. Sed pulvinar odio velit fermentum etiam consectetur pretium fringilla metus.



card-29



Lorem ipsum dolor sit amet consectetur. Sed pulvinar odio velit fermentum etiam

consectetur pretium fringilla metus.

Lorem (peum ± Lorem (peum

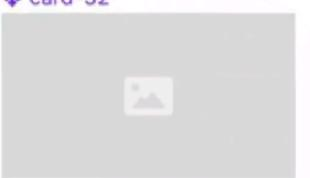
card-30

Lorem Ipsum dolor sit amet consectetur. Sed pulvinar odio velit fermentum etiam consectetur pretium fringilla metus.

card-31



card-32

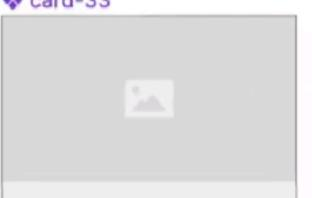


Lorens (peum: | Lorens (peum

Lorem ipsum dolor sit amet consectetur. Sed pulvinar edio velit fermentum etiam consectetur pretium fringilla metus.



card-33



Loren (peum. | Loren Ipeum.

card-35

This is a link

Lorem ipsum dolor sit amet consectetur. Sed pulvinar odio velit fermentum etiam consectetur pretium fringilla metus.



Linem (pears) Lerem (pears

Lorem (psum dolor pulvinar odio velit f consectetur pretiur

card-34





card-36



Lorem ipsum dolor sit amet consectetur.

Sed pulvinar odio velit fermentum etiam

consectetur pretium fringilla metus.

Lorem Ipean | Lorem Ipean

Lorem ipsum dolor pulvinar odio velit f consectetur pretiur

This is a link



even less QA

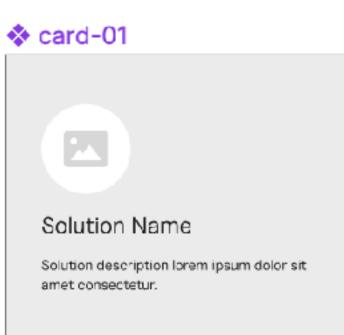
card-33 image has fixed height Name Lorem ipsum | Lorem ipsum Lorem ipsum dolor sit amet consectetur. Sed pulvinar odio velit fermentum etiam pills should be interchangeable consectetur pretium fringilla metus. with buttons or links Name Category Category

entire card links to blog single page

Name

cap title at 4 lines and end with "..." if longer

Name



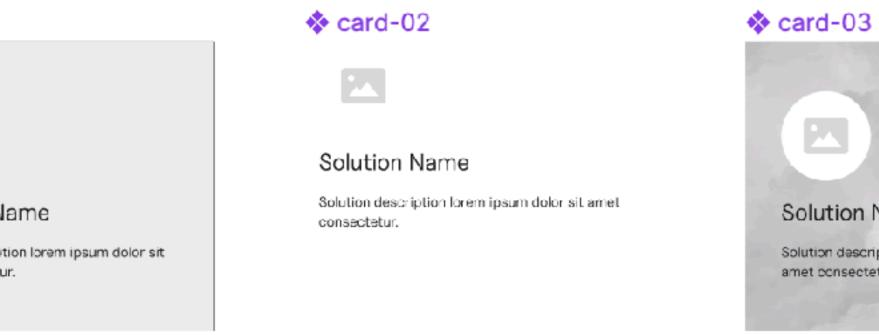
stand-04

Solution Name

amet consectetur.

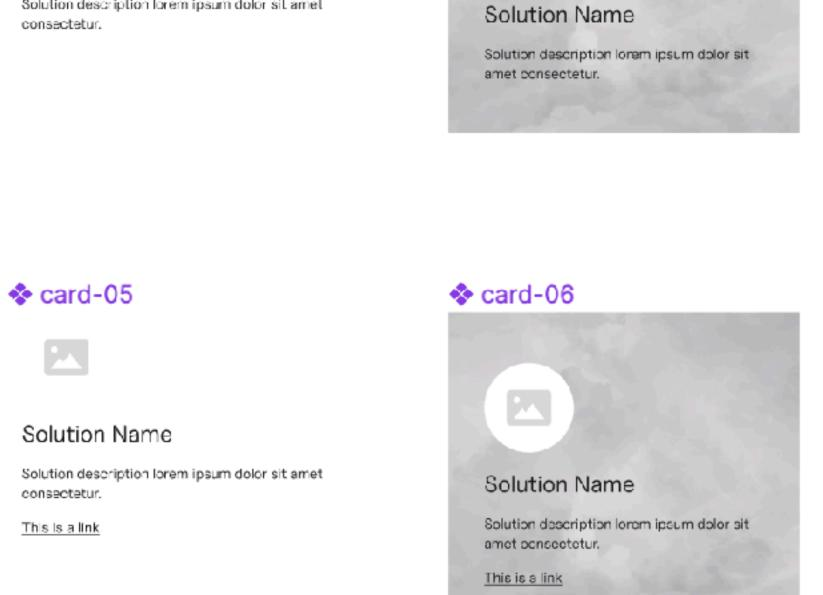
This is a link

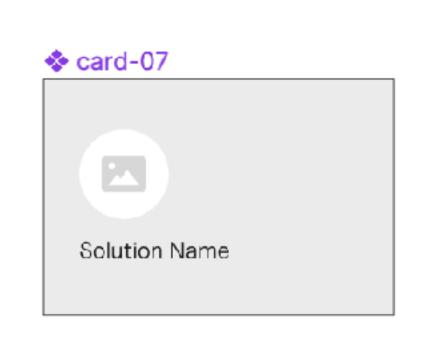
Solution description lorem ipsum dolor sit

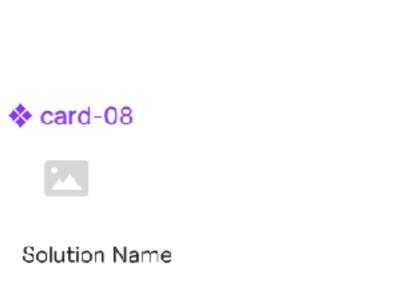


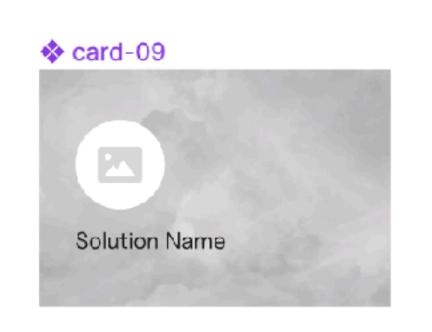
consectetur.

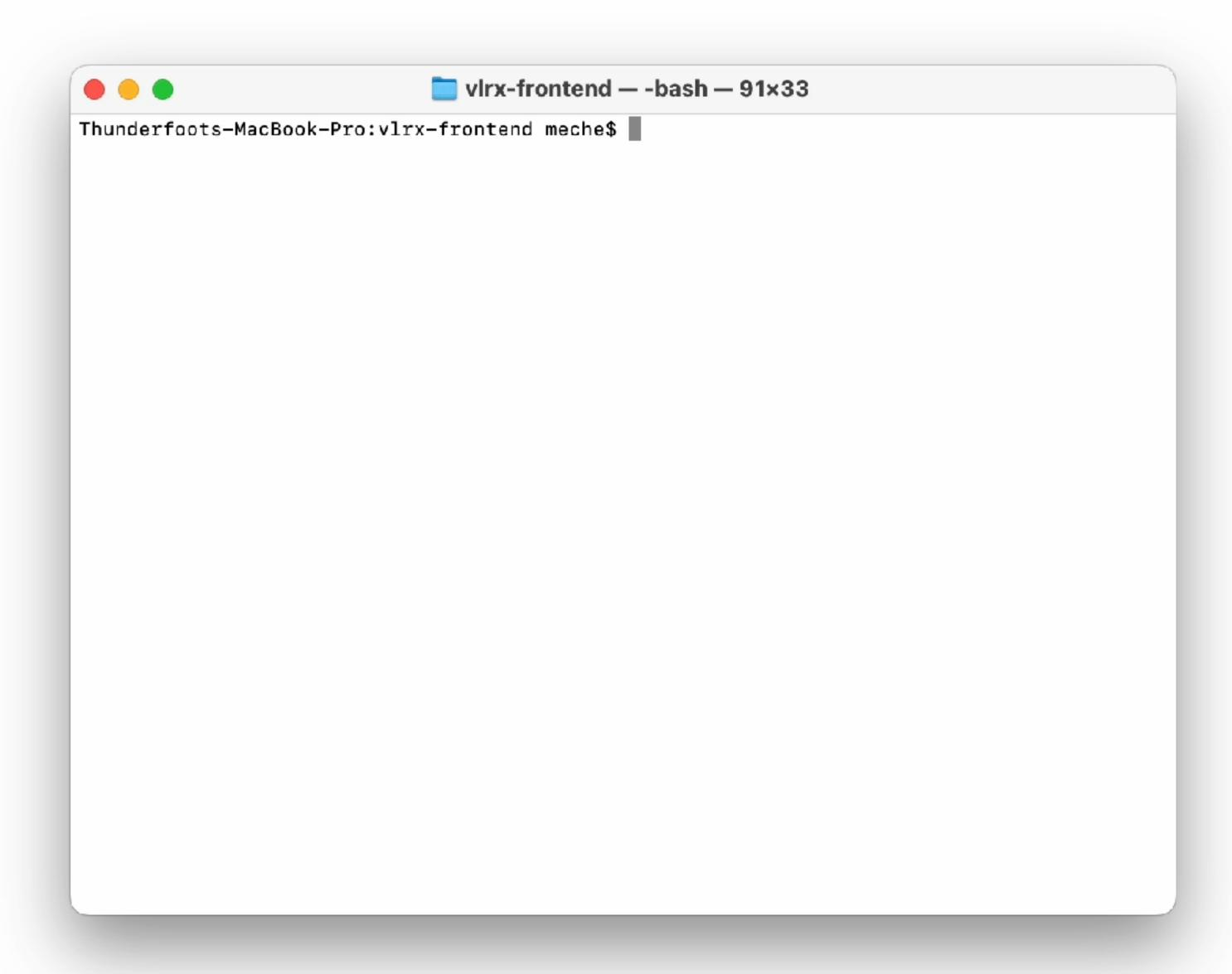
This is a link











traditional headless

no-code












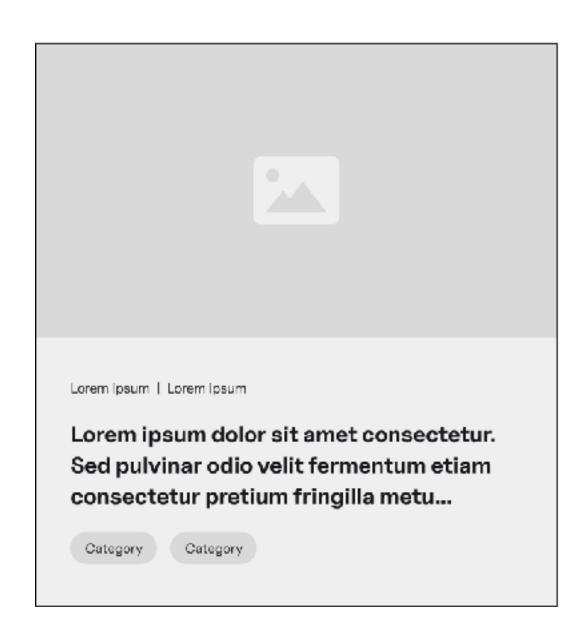


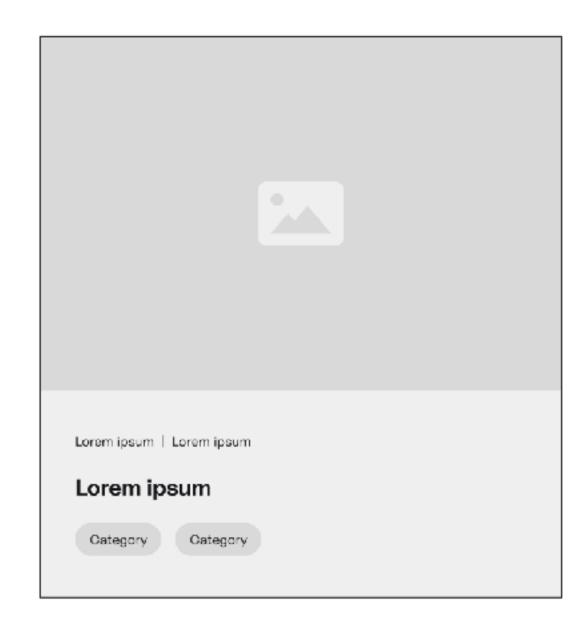




standardizing our work

card-33





Editable variables

- \$background-color
- \$border-color
- \$border-radius
- \$border-style
- \$border-width
- \$card-min-height
- \$6.II image bajaht
- \$full-image-height
- \$hover-background-color
- \$hover-border-color
- \$hover-border-radius/li>
- \$hover-img-zoom
- \$hover-shadow
- \$hover-title-color
- \$hover-title-underline-color
- \$hover-transform
- · \$img-aspect-ratio-height
- \$img-aspect-ratio-width

- \$img-height
- \$img-position
- \$meta-color
- \$meta-font
- \$meta-font-weight
- \$pill-class
- \$shadow
- · \$title-color
- \$title-font
- \$title-font-weight
- \$title-max-lines

Note: To go to any card we can add "#card-cardNumber" in the url. For example, to go to card-32 add "#card-32", the url will be "https://globalcomponents.netlify.app/cards.html#card-32"


Variables: For card modifiers we can edit any variable. We can change any variable at any breakpoint using the mixin modifier except variables that depend on an existing class (btns, fonts, pills...). If we want to change a font in a modifier, the default font must be the first one (starting with a).

Border: For cards with border we can set different border-color, border-style or border-width for each side (or add border just to one side). Borders cannot be gradients or images, only colors or colors with opacity.

Hover options: change background-color, change title-color, add box-shadow, transform card (translate, zoom...), image zoom. *If the title is a c--content we can't change the color on hover.

Buttons/links/pills: In all places where there is a link, pill or a button it can be any of them

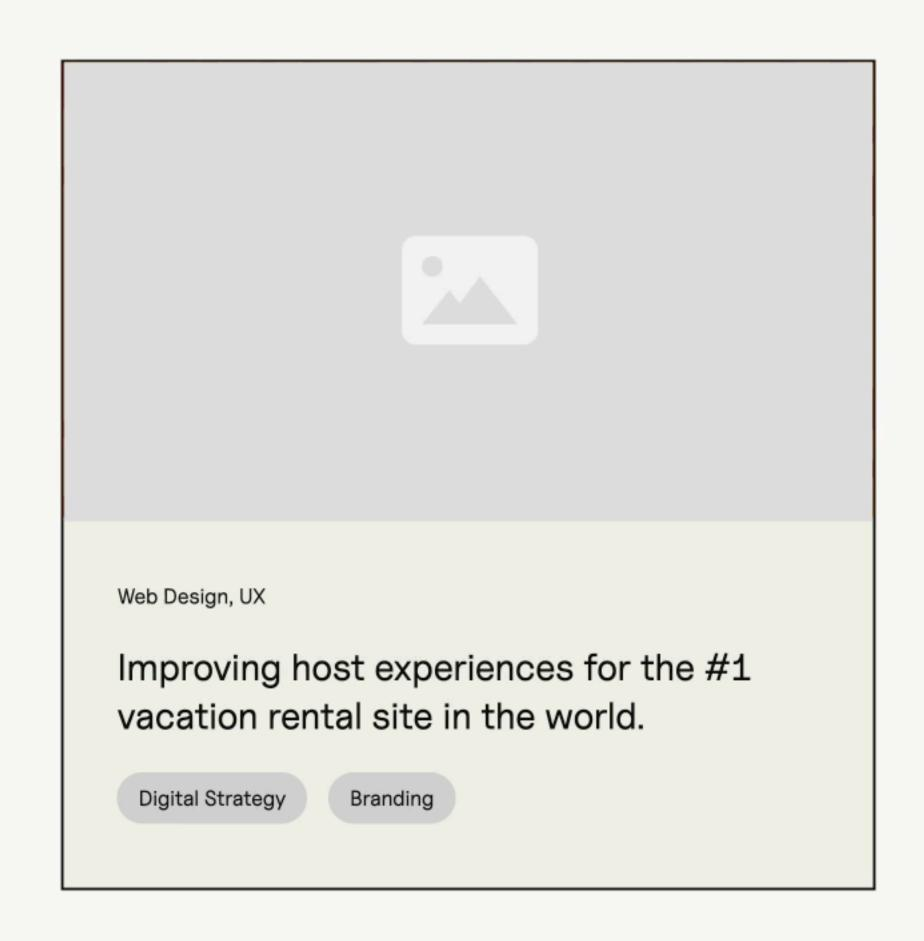
sustainable and growing component library







adaptable and flexible



```
.g--card-33 {
       11
                 @include make-card-33();
(1)
       12
                 @include make-card-33-modifier(
                     $background-color: darken(map-get($color-options,b), 5%),
        13
       14
                    $border-color: map-get($color-options, a),
•
        15
                    $border-style: solid,
        16
                     $border-width: 2px,
       17
                     $border-radius: 0px,
        18
                     $full-image-height: true,
        19
                     $hover-background-color: map-get($color-options, a),
        20
                     $hover-border-color: map-get($color-options, f),
       21
                     $hover-border-radius: $measure * 4,
       22
                     $hover-img-zoom: 1.1,
       23
                     $hover-shadow: 0 0 16px 0 rgba(map-get($color-options, a), 0.5),
       24
                     $hover-title-color: map-get($color-options, b),
       25
                     $hover-transform: translateY(-5%),
                    $img-aspect-ratio-width: 16,
       27
                    $img-aspect-ratio-height: 9,
       28
                     $img-height: auto,
        29
                     $img-position: center,
        30
                     $meta-color: map-get($color-options, a),
        31
                     $meta-font: f,
        32
                     $meta-font-weight: 400,
        33
                     $pill-class: g--pill-01,
        34
                    $title-color: map-get($color-options, a),
        35
                    $title-font: c,
        36
                    $title-font-weight: 400,
       37
                    $title-max-lines: 4
       38
39
                      B
```

get stuck with your orocesses

Revise and improve your workflows

Communication is key

